

SCHOOL PERFORMANCE FACT SHEET

CALENDAR YEARS 2022 & 2023

Registered Nursing – LVN to RN Bridge, Associate of Science - (47 Weeks)

*This program is new. Therefore, the number of students who graduate, the number of students who are placed, or the starting salary you can earn after finishing the educational program are unknown at this time. Information regarding general salary and placement statistics may be available fromgovernment sources or from the institution, but is not equivalent to actual performance data.

This program began on 1/2/2026. As of 12/1/2026, two full years of data for this program will be available.

On-time Completion Rates (Graduation Rates)

Calendar Year	Number of Students Who Began the Program	Students Available for Graduation	Number of On- Time Graduates	On-Time Completion Rate	
2022	N/A	N/A	N/A	N/A	
2023	N/A	N/A	N/A	N/A	

Student's Initials	s: Date: _	
Initial only after	you have had suffi	cient time to read and understand the information.

Students Completing Within 150% of Published Program Length

Calendar Year	Number of Students Who Began the Program	Students Available for Graduation	150% Graduates	150% Completion Rate
2020	N/A	N/A	N/A	N/A
2021	N/A	N/A	N/A	N/A
2022	N/A	N/A	N/A	N/A
2023	N/A	N/A	N/A	N/A

Student's Initials:	Date:			
Initial only after you ha	ve had sufficient t	ime to read and	understand th	e information.

Effective: 11/30/2024 © 2024 Carrington College. All rights reserved



Job Placement Rates

Calendar Year	Number of Students Who Began the Program	Number of Graduates	Graduates Available for Employment	Graduates Employed in the Field	Placement Rate % Employed in the Field
2022	N/A	N/A	N/A	N/A	N/A
2023	N/A	N/A	N/A	N/A	N/A

You may obtain from the institution a list of the employment positions determined to be in the field for which a student received education and training. Please refer to college catalog or program brochure.

Gainfully Employed Categories

Part-time vs. Full-Time Employment

Calendar Year	Graduate Employed in the Field 20-29 Hours Per Week	Graduates Employed in the Field at Least 30 Hours Per Week	Total Graduates Employed in the Field	
2022	N/A	N/A	N/A	
2023	N/A	N/A	N/A	

Single Position vs. Concurrent Aggregated Position

Calendar Year	Graduate Employed in the Field in a Single Position	Graduates Employed in the Field in Concurrent Aggregated Positions	Total Graduates Employed in the Field
2022	N/A	N/A	N/A
2023	N/A	N/A	N/A

Effective: 11/30/2024 ©2024 Carrington College. All rights reserved



Self-Employed/Freelance Positions

Calendar Year	Graduates Employed who are Self-Employed or Working Freelance	Total Graduates Employed in the Field
2022	N/A	N/A
2023	N/A	N/A

Institutional Employment

Calendar Year	Graduates Employed in the Field who are Employed by the Institution, an Employer Owned by the Institution, or an Employer who Shares Ownership with the Institution	Total Graduates Employed in the Field
2022	N/A	N/A
2023	N/A	N/A

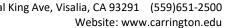
Student's Initials	: Date:			
Initial only after y	ou have had sufficient	time to read an	d understand	the information.

License Examination Passage Rates

Calendar Year	Number of Graduates Taking Exam	Number Who Passed First Available Exam	Number who Failed First Available Exam	Passage Rate
2022	N/A	N/A	N/A	N/A
2023	N/A	N/A	N/A	N/A

Student's	Initials): l	Date:					
Initial only	after y	you have ha	d sufficient	time to re	ad and ı	understan	d the i	nformation.

Effective: 11/30/2024 ©2024 Carrington College. All rights reserved





Salary and Wage Information

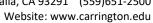
Annual Salary and Wages Reported for graduates employed in the field

Calendar Year	2022	2023
Graduates Available for Employment	N/A	N/A
Graduates Employed in Field	N/A	N/A
\$10,001 - \$15,000	N/A	N/A
\$15,001 - \$20,000	N/A	N/A
\$20,001 - \$25,000	N/A	N/A
\$25,001 - \$30,000	N/A	N/A
\$30,001 - \$35,000	N/A	N/A
\$35,001 - \$40,000	N/A	N/A
\$40,001 - \$45,000	N/A	N/A
\$45,001 - \$50,000	N/A	N/A
\$50,001 - \$55,000	N/A	N/A
\$55,001 - \$60,000	N/A	N/A
\$60,001 - \$65,000	N/A	N/A
\$65,001 - \$70,000	N/A	N/A
\$70,001 - \$75,000	N/A	N/A
\$75,001 or More	N/A	N/A
Salary Not Reported	N/A	N/A

A list of sources used to substantiate salary disclosures is available from the school. To obtain this list, please ask an institutional representative.

Student's Initials:	Date:	
Initial only after you h	ave had sufficient	t time to read and understand the information.

Effective: 11/30/2024 ©2024 Carrington College. All rights reserved





Cost of Educational Program

Student's Initials: Initial only after you have	Date:e had sufficient time to read and understand the information.	
Total Charges for the progra	ram for students completing on time in 2023: \$57,265 er for students that do not complete on time.	
Total charges may be higher	er for students that do not complete on time.	
Total Charges for the progra	ram for students completing on time in 2022: \$57,265	



Website: www.carrington.edu

Federal Student Loan Debt

Calendar Year	Most recent three year cohort default rate, as reported by the United States Department of Education. 1	The percentage of enrolled students in 2023 and 2022 receiving federal student loans to pay for this program.		The average amount of federal student loan debt of 2023 and 2022 graduates who took out federal student loans at this institution.
2022	0%	N/A	N/A	\$14,504
2022	0% 0%	N/A N/A	N/A N/A	\$14,504 \$13,850

recent CDR reported by the U.S. Department of Education.

Initial only after you have had sufficient time to read and	d understand the information.
This fact sheet is filed with the Bureau for Private Postsecor information you may have relating to completion rates, place passage rates, this fact sheet contains the information as care	ement rates, starting salaries, or license exam
Any questions a student may have regarding this fact sheet the institution may be directed to the Bureau for Private Pos Suite 225, Sacramento, CA 95834, www.bppe.ca.gov, toll-fr (916) 263-1897.	stsecondary Education at 1747 N. Market Blvd
My signature below certifies that I have read and understand School Performance Fact Sheet was reviewed and discusse enrollment agreement.	
Student Name - Print	-
Student Signature	Date
School Official	Date

Effective: 11/30/2024 ©2024 Carrington College. All rights reserved

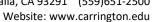
Student's Initials: _____ Date: ____



Definitions

- "Number of Students Who Began the Program" means the number of students who began a program who were scheduled to complete the program within 100% of the published program length within the reporting calendar year and excludes all students who cancelled during the cancellation period.
- "Students Available for Graduation" is the number of students who began the program minus the number of students who have died, been incarcerated, or been called to active military duty.
- "Number of On-time Graduates" is the number of students who completed the program within 100% of the published program length within the reporting calendar year.
- "On-time Completion Rate" is the number of on-time graduates divided by the number of students available for graduation.
- "150% Graduates" is the number of students who completed the program within 150% of the program length (includes on-time graduates).
- "150% Completion Rate" is the number of students who completed the program in the reported calendar year within 150% of the published program length, including on-time graduates, divided by the number of students available for graduation.
- "Graduates Available for Employment" means the number of graduates minus the number of graduates unavailable for employment.
- "Graduates Unavailable for Employment" means the graduates who, after graduation, die, become incarcerated, are called to active military duty, are international students that leave the United States or do not have a visa allowing employment in the United States, or are continuing their education in an accredited or bureau-approved postsecondary institution.
- "Graduates Employed in the Field" means graduates who beginning within six months after a student completes the applicable educational program are gainfully employed, whose employment has been reported, and for whom the institution has documented verification of employment. For occupations for which the state requires passing an examination, the six months period begins after the announcement of the examination results for the first examination available after a student completes an applicable educational program.
- "Placement Rate Employed in the Field" is calculated by dividing the number of graduates gainfully employed in the field by the number of graduates available for employment.
- "Number of Graduates Taking Exam" is the number of graduates who took the first available exam
 in the reported calendar year.
- "First Available Exam Date" is the date for the first available exam after a student completed a program.
- "Passage Rate" is calculated by dividing the number of graduates who passed the exam by the number of graduates who took the reported licensing exam.
- "Number Who Passed First Available Exam" is the number of graduates who took and passed the first available licensing exam after completing the program.
- "Salary" is as reported by graduate or graduate's employer.

Effective: 11/30/2024





 "No Salary Information Reported" is the number of graduates for whom, after making reasonable attempts, the school was not able to obtain salary information.

Effective: 11/30/2024 ©2024 Carrington College. All rights reserved



Website: www.carrington.edu

STUDENT'S RIGHT TO CANCEL

Students have the right to cancel the enrollment agreement and obtain a refund of charges paid through attendance at the first class session, or the seventh day after enrollment, whichever is later. If the student has received federal student financial aid funds, the student is entitled to a refund of monies not paid from federal student financial aid program funds.

Cancellation requests must be addressed to the Registrar and presented to Enrollment Services. The notice need not take a particular form but must be signed and dated, show that the applicant no longer wishes to enroll and include the student's contact information (name, address, phone number, email address). Cancellation requests may be hand delivered or submitted by U.S. Mail, email, or fax. If submitted by U.S. Mail, the cancellation is effective on the date postmarked.

Student Name - Print	
Student Signature	Date
School Official	

Effective: 11/30/2024 © 2024 Carrington College. All rights reserved